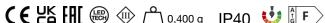




Made in Italy





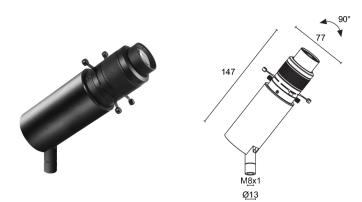












#### **DESCRIPTION**

projector for indoor applications; surface mounted (shop windows, display cabinets, shelves, ceiling, wall); Power consumption: max 9W; Power supply: max 250mA; Lumen output at source: 893 lm; Delivered lumen output: 315lm (3000K, 54°); 1 COB LED, 2-step MacAdam, 60 000h L90 B10 (Ta 25°C); LED colour: 3000K; Optics: Light Shaper; CRI Colour Rendering Index: >90; Body material: body made of ANTICORODAL EN AW 6026 low-copper-content aluminium alloy for excellent resistance to corrosion, made entirely on a CNC lathe. Joint made of brass and produced entirely on a CNC lathe.; Finishes: Cylindrical cover and joint painted black, radiator electro-coloured black (RAL 9005); RAL finish on request; Installation: versatile installation thanks to its accessories: arm with fixing base, nipple coupler, magnetic plate, fixing springs and ceiling rose; power supply unit not included; Wiring: series; includes 1.50 m PVC cable FROR 2x0.35 Ø3.5 m; Control system: ON/OFF; Ingress protection: IP40; Casambicompatible version, controllable with the Casambi app, available on request; Operating temperature: 0°C - +45°C; Glow wire test: 960°C; Photobiological safety: photobiological safety: risk group 1 according to EN 62471:2006; Appliance class: class III; Weight: 400 g; Dimensions: ø45x146 mm; Energy efficiency class: F (light source) in accordance with EU 2019/2015; Accessories: WDA06N Fixing base, WDA07N Magnetic plate, WDA08N Rigid arm - h 150 mm, WDA09N Rigid arm - h 300 mm, WDA10N Ceiling rose, WF0110 PVC cable FROR 2x0,35 Ø3,5 mm, WGA01 Nipple coupler, WGA09N Retaining spring clip Ø45mm; tested and approved via E.O.L. (End Of Line) test with functioning test and check of electrical power consumption

Status: Available

# DATASHEET TECHNICAL DATA

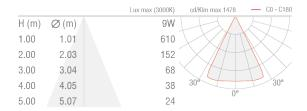


ELECTRICAL CHARACTERISTICS		
Power consumption	max 9W	
Power supply	max 250mA	
Power supply unit	power supply unit not included	
Control system	ON/OFF	
Wiring	series	
LIGHTING CHARACTERISTICS		
Number and type of LED	1 COB LED	
Average LED life	60 000h L90 B10 (Ta 25°C)	
LED colour	3000K	
CRI Colour Rendering Index	>90	
Binning	2-step MacAdam	
Optics	Light Shaper	
Lumen output at source	893 lm	
Delivered lumen output	315lm (3000K, 54°)	
MECHANICAL CHARACTERISTICS		
Dimensions	ø45x146 mm	
Weight	400 g	
Finishes	black RAL 9005	
Body material	body in anticorodal aluminium, joint in brass	
GENERAL CHARACTERISTICS		
Ingress protection	IP40	
Operating temperature	0°C — +45°C	
Energy efficiency class	F (light source) in accordance with EU 2019/2015	
Glow wire test	960°C	
Appliance class	class III	
Walkover	no	
Drive-over	no	
Power cables	includes 1.50 m PVC cable FROR 2x0.35 Ø3.5 m	
Photobiological safety	photobiological safety: risk group 1 according to EN 62471:2006	
Notes	Casambi-compatible version, controllable with the Casambi app, available on request	




## PHOTOMETRIC DATA

#### **SHAPER**



#### **ACCESSORIES**

## Installation Accessories



#### WDA06N

Fixing base

black

Required installation accessories, not included



## WDA08N

Rigid arm - h 150 mm

black

Order together with the fixing base or the nipple



## WDA10N

Ceiling rose

black

Required installation accessories, not included

# Other WF0110

PVC cable FROR 2x0,35 Ø3,5 mm your choice of length

Order together with the lighting fixture



#### WDA07N

Magnetic plate

black

Required installation accessories, not included



#### WDA09N

Rigid arm - h 300 mm

black

Order together with the fixing base or the nipple



## WGA09N

Retaining spring clip Ø45mm

black

Required installation accessories, not included



## DATASHEET

## KRILL 4.5, CODE: KI452010005R9N

## PHOTOMETRIC DATA AND ACCESSORIES



WGA01

Nipple coupler Required installation accessories, not included

L&L Luce&Light SRL reserves the right to change the information contained in this document at any time without prior notice being given.